# UNITED STATES SECURITIES AND EXCHANGE COMMISSION

**WASHINGTON, DC 20549** 

FORM 8-K

**CURRENT REPORT** 

Pursuant to Section 13 or 15(d) of the Securities Exchange Act of 1934

Date of report (Date of earliest event reported): November 21, 2013



(Exact name of registrant as specified in its charter)

Delaware

(State or other jurisdiction of incorporation)

1-15399

(Commission File Number)

36-4277050

(IRS Employer Identification No.)

1955 West Field Court, Lake Forest, Illinois 60045

(Address of Principal Executive Offices, including Zip Code)

(847) 482-3000

(Registrant's Telephone Number, Including Area Code)

Check the appropriate box below if the Form 8-K filing is intended to simultaneously satisfy the filing obligation of the registrant under any of the following provisions:

- [] Written communications pursuant to Rule 425 under the Securities Act (17 CFR 230.425)
- [] Soliciting material pursuant to Rule 14a-12 under the Exchange Act (17 CFR 240.14a-12)
- [] Pre-commencement communications pursuant to Rule 14d-2 (b) under the Exchange Act (17 CFR 240.14d-2 (b))
- [] Pre-commencement communications pursuant to Rule 13e-4 (c) under the Exchange Act (17 CFR 240.13e-4 (c))

#### Item 7.01. Regulation FD Disclosure

The following information, including the exhibit described below, shall not be deemed "filed" hereunder for purposes of Section 18 of the Securities Exchange Act of 1934, as amended (the "Exchange Act"), or incorporated by reference in any filing under the Securities Act of 1933, as amended, or the Exchange Act, except as shall be expressly set forth by specific reference in such a filing.

On November 21, 2013, Paul T. Stecko, Executive Chairman of Packaging Corporation of America, will present at the Vertical Research Partners' 2013 Global Paper & Packaging Conference in New York, NY. The slides to be used in connection with the presentation are attached hereto as Exhibit 99.1.

#### Item 9.01. Financial Statements and Exhibits.

- (A) Exhibits
  - 99.1 Presentation Slides, dated November 21, 2013

#### **SIGNATURES**

Pursuant to the requirements of the Securities Exchange Act of 1934, the registrant has duly caused this report to be signed on its behalf by the undersigned hereunto duly authorized.

PACKAGING CORPORATION OF AMERICA (Registrant)

By: /s/ KENT A. PFLEDERER

Kent A. Pflederer Senior Vice President, Legal and Administration

Date: November 21, 2013

## **Packaging Corporation of America**

## Vertical Research Partners 2013 Global Paper & Packaging Conference









Paul T. Stecko Executive Chairman



## **Packaging Corporation of America**



Certain statements in this presentation are forward-looking statements. Forward-looking statements include statements about our future financial condition, our industry and our business strategy. Statements that contain words such as "anticipate", "believe", "expect", "intend", "estimate", "hope" or similar expressions, are forward-looking statements. These forward-looking statements are based on the current expectations of PCA.

Because forward-looking statements involve inherent risks and uncertainties, the plans, actions and actual results of PCA could differ materially. Among the factors that could cause plans, actions and results to differ materially from PCA's current expectations are those identified under the caption "Risk Factors" in PCA's Form 10K filed with the Securities and Exchange Commission and available at the SEC's website at "www.sec.gov".

## **Boise Acquisition**



Agreed to Acquire Boise for \$12.55 per share 9/16/13

Completed Financing - \$2.0 billion 10/15/13

- \$700MM 10-yr notes: 4.5% Fixed

- \$650MM 7-yr bank debt: LIBOR + 1.625%

- \$650MM 5-yr bank debt: LIBOR + 1.375%

Closed Transaction for \$1.94 billion in cash 10/25/13

#### **Integration Leadership**

Mills (brown & white) Mark Kowlzan (CEO)

**Box Plants** Tom Hassfurther (EVP)

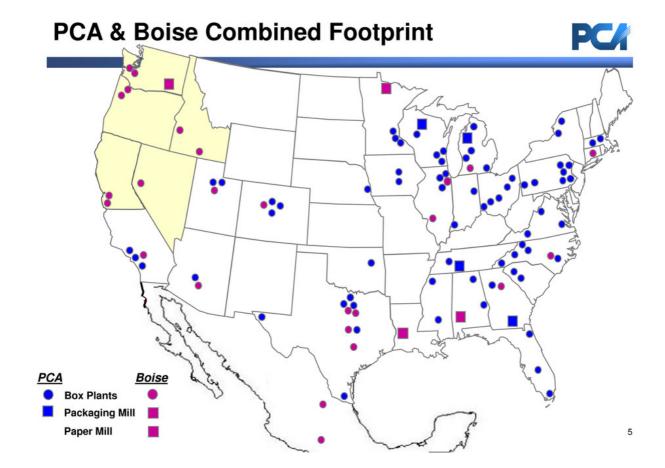
Rick West (CFO) Financial, Administrative, IT,

Transportation & SG&A

## **Strategic Value of Boise Acquisition**

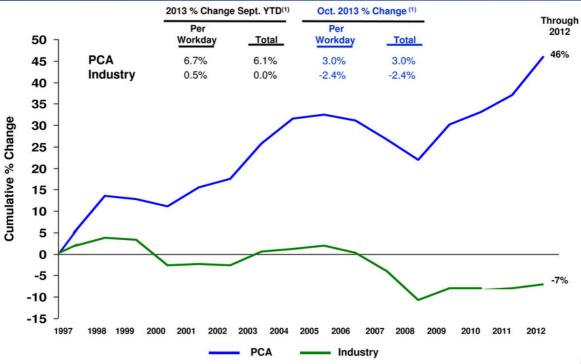


- Increases PCA sales to approximately \$5.6 billion with EBITDA of about \$1 billion
- . Provides low cost, lightweight containerboard capacity for continued growth
  - Adds 1.1MM tons of capacity including DeRidder conversion and production synergies
  - Low cost DeRidder mill in good wood basket with two 300" paper machines
- Expands PCA's corrugated products geographic reach and offerings
  - Pacific Northwest
  - Honeycomb Packaging (Hexacomb) and Stock Box (Tharco)
- Leverages PCA's operating expertise across a larger company
  - Expect synergies of \$105MM over three years
- Meaningful opportunities in the white paper business
  - Operational improvements
  - Price increases
  - White papers business will represent about 20% of sales
- . Combined company generates strong cash flow for debt paydown



## **Corrugated Products Growth**

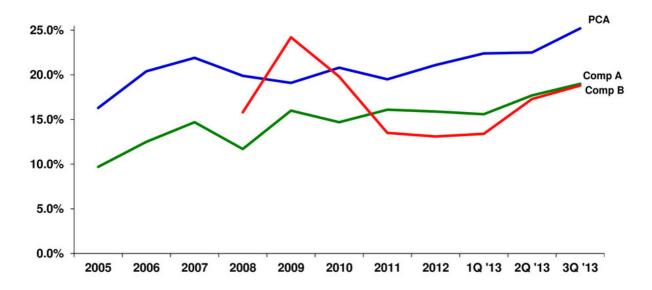




(1) Excludes Boise's packaging operations

# Containerboard Segment EBITDA Margins<sup>(1)</sup> (Three Largest Publicly Traded Producers)





<sup>(1)</sup> Calculated using total company containerboard segment earnings before special items from company press releases and other disclosures. See Appendix A

## **White Paper Business**



freesheet in North America <sup>(1)</sup>
<ul> <li>Two of the newer UFS paper machines in North America at International Falls, MN, and Jackson, AL</li> </ul>
Focus on cut-size office papers
<ul> <li>Paper purchase agreement with OfficeMax through 2017 that survives mergers or acquisitions</li> </ul>

· Third-largest producer of uncoated

Key Products	2012 Production (000) Tons	Facilities
Communication Papers	535 (75) 460	Int'l. Falls Shutdown 2013
Total	477 23 <b>960</b>	Jackson Wallula
Pressure Sensitive	197 <sup>(4)</sup> (40) <sup>(3)</sup> 157	Wallula Shutdown I Falls
Market Pulp	120	Wallula

• 2012 adjusted EBITDA of \$181 million(2)

2012 sales of \$1,332 million<sup>(2)</sup>

Source: RISI and company research as of June 30, 2013.
 Excludes sales, EBITDA and shutdown costs in 2012 for the remaining paper machine in St. Helens, OR. Excludes sales and EBITDA for the medium machine in Wallula, WA, which PCA will include in packaging operations.
 In late 2013, two machines were closed at International Falls, MN, reducing capacity by 115,000 tons.
 The white paper machine at Wallula, WA, is capable of producing both uncoated freesheet and release liner.

## White Paper Business Actions and Strategy



- Complete 2013 system reconfiguration and realize the business efficiencies and savings
- Accelerate cost and quality improvement initiatives which will be enhanced by the integration into PCA
- Expand capabilities and product performance for pressure sensitive papers at Wallula
- Capitalize on Boise value propositions to our customers across all businesses, leveraging our focused sales resources, customer service and supply chain expertise

# Pro Forma Capitalization (\$ Millions)



# PCA PF 9/30/13 Cash and Equivalents (1) \$ 195 Existing PCA Debt \$ 659 New Debt Issued (Bank & Bonds) \$ 2,000 Total Debt \$ 2,659 Net Debt \$ 2,464

#### **Credit Statistics**

Investment Grade Credit Rating (S&P: BBB; Moodys: Baa3)

Debt/ Adjusted LTM EBITDA<sup>(2)</sup> 2.8x

Net Debt/ Adjusted LTM EBITDA<sup>(2)</sup> 2.6x

Adjusted LTM EBITDA<sup>(2)</sup>/ Interest <sup>(3)</sup> 10.7x

<sup>(1)</sup> See Appendix B for calculation of pro forma cash.

<sup>(2)</sup> See Appendix B for calculation of LTM EBITDA.

<sup>(3)</sup> Represents estimated annual interest expense on total debt, including the \$2 billion issued to finance the Boise acquisition.



## Operational Excellence

## Effective Capital Management

- Corrugated Products Growth (Internal & Acquisitions)
- Cost Reduction (Mills & Box Plants)
- DeRidder Conversion

## Strategic Flexibility

- Strong balance sheet
- Excellent credit metrics

#### · Return Value To Shareholders

- Common Stock Dividends
- Debt Paydown
- Share Repurchases



## Appendix A



15	in	th	noi	ısa	nd	(9
(3	,,,		$\omega$	มอส	пu	<b>3</b> /

(¢ iii tiiousuiius)											
Total PCA EBITDA Margins	2005	2006	2007	2008	2009	2010	2011	2012	1Q '13	2Q '13	3Q '13
Net Sales	\$ 1,994	\$ 2,187	\$ 2,316	\$ 2,361	\$2,148	\$ 2,436	\$ 2,620	\$ 2,844	\$ 755	\$ 800	\$ 845
Income from Operations	\$ 116	\$ 226	\$ 293	\$ 242	\$ 352	\$ 186	\$ 273	\$ 443	\$ 103	\$ 107	\$ 142
Special Items:											
Alternative energy tax credits (1)	-	-	-		(168)	86	-	(95)	-	-	-
Asset disposal/closure costs(2)					2	13	7	2		-	
Medical benefits reserve adjustment (3)							(1)				
Pension curtailment (4)										8	3
Transaction costs (5)											1
Adjusted Income from Operations	\$ 116	\$ 226	\$ 293	\$ 242	\$ 186	\$ 285	\$ 279	\$ 350	\$ 103	\$ 115	\$ 146
DD & A	159	155	148	148	151	151	159	171	43	43	44
Adjusted EBITDA	\$ 275	\$ 381	\$ 441	\$ 390	\$ 337	\$ 436	\$ 438	\$ 521	\$ 146	\$ 158	\$ 190
EBITDA Return %	13.8%	17.4%	19.0%	16.5%	15.7%	17.9%	16.7%	18.3%	19.3%	19.8%	22.5%
PCA Containerboard Segment EBITDA Return%											
Net Sales	\$ 1,994	\$ 2,187	\$ 2,316	\$ 2,361	\$ 2,148	\$ 2,436	\$ 2,620	\$ 2,844	\$ 755	\$ 800	\$ 845
Less: Solid Wood Net Sales	(50)	(37)	(15)	(16)	(10)	(6)					
Containerboard Sales	\$ 1,944	\$ 2,150	\$ 2,301	\$ 2,345	\$ 2,138	\$ 2,430	\$ 2,620	\$ 2,844	\$ 755	\$ 800	\$ 845
Adjusted Income From Operations	\$ 116	\$ 226	\$ 293	\$ 242	\$ 186	\$ 285	\$ 279	\$ 350	\$ 103	\$ 115	\$ 146
Add: Corporate Overhead, Other (Income/Expense) plus Solid Wood (Income/Expense) from	43	60	64	78	71	70	73	79	24	22	23
Operations											
Containerboard EBIT	\$ 159	\$ 286	\$ 357	\$ 320	\$ 257	\$ 355	\$ 352	\$ 429	\$ 127	\$ 137	\$ 169
Plus Containerboard DD & A	158	153	146	147	151	151	159	170	42	43	44
Containerboard EBITDA	\$ 317	\$ 439	\$ 503	\$ 467	\$ 408	\$ 506	\$ 511	\$ 599	\$ 169	\$ 180	\$ 213
EBITDA Return %	16.3%	20.4%	21.9%	19.9%	19.1%	20.8%	19.5%	21.1%	22.4%	22.5%	25.2%

Represents earnings impact from the alternative fuel mixture and cellulosic biofuel tax credits.
 Represents charges from asset disposals related to mill energy projects, assets no longer in service and plant closures.
 Represents income from an adjustment to reserves related to medical benefits.
 Represents charges related to changes in the Company's pension plans
 Represents costs related to the acquisition of Boise Inc.

## **Appendix B**



	ve Months Ended Sept 30, 2013				As of Se	tember 30, 2013		
(\$ in thousands)	PCA	Boise	Total	_	PCA	Boise	Total	
EBIT Depreciation, amortization and depletion	\$ 451 173	\$ 104 171	\$ 555 344	Cash Add: Debt proceeds	\$ 397	\$ 107	\$ 504 2,000	
EBITDA	\$ 624	\$ 275	\$ 899	Less: Repay Boise debt Repay PCA term loan Boise shares at \$12.55 per share			(848) <sup>(7)</sup> (124) <sup>(8)</sup> (1,290)	
Special Items:				Transaction costs			(47)	
Plant closure charges (1)	2		2					
Pension curtailment charge (2)	11		11	Cash, pro forma for transaction			\$ 195	
Boise transaction costs (3)	1	3	4					
Restructuring costs - International Falls (4)		13	13					
Restructuring costs - DeRidder (5)		3	3					
Restructuring costs – St. Helens <sup>(6)</sup>		1	1					
Total special items	\$ 14	\$ 20	\$ 34					
EBITDA excluding special items	\$ 638	\$ 295	\$ 933					

Represents charges from plant closures.
Represents pension curtailment charges related to the Company's hourly defined benefit plan.
Represents tharges related to the Boise acquisition.
Represents charges related to the Boise acquisition.
Represents restructuring costs related to the shut down of two paper machines and an off-machine coater at Boise's International Falls, Minnesota paper mill.
Represents restructuring costs related to the announced project to convert a paper machine at Boise's DeRidder, Louisiana mill to produce lightweight linerboard and corrugating medium.
Represents restructuring costs related to the ceasing of paper production on the only remaining paper machine at Boise's St. Helens, Oregon paper mill.
Amount includes redemption premiums and accrued and unpaid interest.